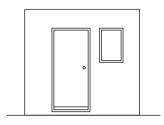
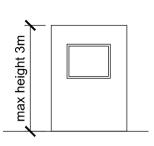
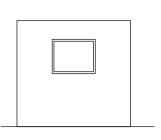
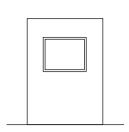
FOR APPROVAL



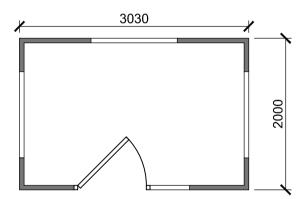






Proposed Elevations

Scale 1:100



Proposed Cabin Plan

Scale 1:50

0.5m 1.0m

Cabin may not be exact style and model shown - cabin details are provided as a guide only.



Celtique Energie Petroleum Broadford Bridge West Sussex

Broadford Bridge Site

AJNE May 2014

Prawing Till Transported Entrance Security

Proposed Entrance Security Cabin (Scale 1:50,1:100)

Drawing Number

3261 BB SF 12

revision

A4